



Product: <u>0985 342 S4724</u> ☑

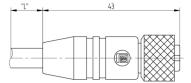
Fast Ethernet Cat5e Data Double-Ended Cordset: Female straight D-coded black M12 Standard to female straight D-coded black M12 Standard, shielded, 50 V AC / 60 V DC, 4 A; PUR green cable, 4-wires, 2x2x0.34 mm²

Product Description

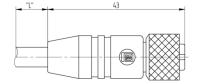
Fast Ethernet Cat5e Data Double-Ended Cordset: Female straight D-coded black M12 Standard to female straight D-coded black M12 Standard, shielded, 50 V AC / 60 V DC, 4 A; PUR green cable, 4-wires, 2x2x0.34 mm²

Technical Drawing

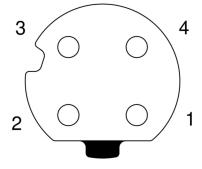




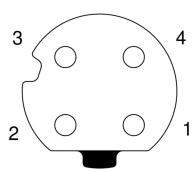




Female




Female




Technical Specifications

Face View Side 1



Face View Side 2



Product Description

Product Family:	Data Connectors
Brand:	Lumberg Automation
Connector Type:	Cordset, double ended
Shielding:	Shielded
Rated Voltage:	60 V
Rated Impulse Voltage:	1.5 kV
Operating Voltage:	50 V AC / 60 V DC
Rated Current*:	4 A
Data Transmission:	Fast Ethernet Cat5e
Data Transmission Rate:	100 Mbit/s

Technical Data Side 1

Product Sub Family:	M12 Standard			
Type of Contact / Gender:	Female			
Connector Design:	Straight			
Attachment Type:	Coupling Nut			
Number of Pins:	4			
Coding:	D			
Contact Resistance:	≤ 10 mOhm			
Insulation Resistance:	> 10^9 Ohm			
Mating Cycles:	≤100			
Ambient Temperature (Operation)*:	-40 °C - +90 °C			
Protection Degree / IP Rating**:	IP65, IP67, IP69K			
Design Standard:	IEC 61076-2-101			
Pollution Degree:	3 acc. to DIN EN 60664-1 (VDE 0110-1)			
Overvoltage Category:	III acc. to DIN EN 60664-1 (VDE 0110-1)			
Contact Base Material:	CuSn			
Contact Plating:	Cu/Au			
Contact Bearer Material:	PBT			
Contact Bearer Color:	Black			
Flammability Class (Contact Bearer):	UL 94 HB			
Molded Body Material:	TPU			
Molded Body Color:	Black			
Flammability Class (Molded Body):	UL 94 HB			
Attachment Material:	CuZn			
Attachment Plating:	Nickel-plated			
Shielding Material:	CuZn, tin-plated			
Fastening Torque (Attachment):	M 12x1: (50-60) Ncm, hand-tight			
Note:	Do not connect or disconnect under load.			

Cable Data

Cable Number:	342	
Conductor Size:	2x2x0.34 mm²	
Number of Wires:	4	
Minimal Bending Radius (Fixed Inst):	>5 x D	
Minimal Bending Radius (Flexible Inst):	> 10 x D	
Cycles (Bending):	> 2 M	
Cycles (Torsion):	> 2 M @ \pm 360 °/1 m	
Conductor material:	Cu	
Cable Jacket Material:	PUR	
Cable Jacket Color:	green matt similarly RAL 6018	

Cable Diameter D:	ø 6.50 ± 0.20 mm			
Wire Insulation Material:				
Insulated Wire Diameter:	ø 1.58 ± 0.05 mm			
Overall Shield (Cable):	Cu-ETP1 tinned			
Foil shield:	AI-PT Foil			
Ambient Temperature (Fixed Installation):	- 50 °C - + 80 °C			
Ambient Temperature (Flex Installation):	- 25 °C - + 80 °C			
Ambient Temperature (Drag Chain Inst):	- 25 °C - + 60 °C			
UL Cable Type:	AWM: 20549			
Flammability Class (Cable Jacket):	DIN EN 60332-2-2, VDE 0482-332-2-2, IEC 60332-2-2, CSA FT-2, flame-retardant			
Cable Characteristics:	Exclusion of dangerous materials; Line construction similar PROFInet C-Specification; Line requirements similar: IEC 11801, IEC 61156 (CAT 5), EN 50173, EN 50288-2-2 (100MHz-cable and EIA/TIA 568 B (CAT 5e), Good microbes and hydrolysis resistance; Mainly plasticizer diffusion free; Good chemical and oil resistance; Exclusion of PVC and Silicone; LABS-free of lacquer wetting disturbing substances; Coldness flexibility			
Core Colors:	star quad: white & blue, yellow & orange			

Technical Data Side 2

Product Sub Family, Side 2:	M12 Standard			
Type of Contact / Gender, Side 2:	Female			
Connector Design, Side 2:	Straight			
Attachment Type, Side 2:	Coupling Nut			
Number of Pins, Side 2:	4			
Coding, Side 2:	D			
Contact Resistance, Side 2:	≤ 10 mOhm			
Insulation Resistance, Side 2:	> 10^9 Ohm			
Mating Cycles, Side 2:	≤ 100			
Ambient Temperature (Operation), Side 2*:	- 40 °C - + 90 °C			
Protection Degree / IP Rating, Side 2**:	IP65, IP67, IP69K			
Design Standard, Side 2:	EC 61076-2-101			
Pollution Degree, Side 2:	3 acc. to DIN EN 60664-1 (VDE 0110-1)			
Overvoltage Category, Side 2:	III acc. to DIN EN 60664-1 (VDE 0110-1)			
Contact Base Material, Side 2:	CuSn			
Contact Plating, Side 2:	Cu/Au			
Contact Bearer Material, Side 2:	РВТ			
Contact Bearer Color, Side 2:	Black			
Flammability Class (Contact Bearer), Side 2:	UL 94 HB			
Molded Body Material, Side 2:	TPU			
Molded Body Color, Side 2:	Black			
Flammability Class (Molded Body), Side 2:	UL 94 HB			
Attachment Material, Side 2:	CuZn			
Attachment Plating, Side 2:	Nickel-plated			
Shielding Material, Side 2:	CuZn, tin-plated			
Fastening Torque (Attachment), Side 2:	M 12x1: (50-60) Ncm, hand-tight			

Safety & Environmental Compliance

RoHS Compliant:	yes			

Resistances

Halogenfree:	DIN EN 50267-2-1, IEC 60754-1, VDE 0482-267-2-1
Oil Resistance:	EN 60811 Part 2-1

Notes

Protection Degree / IP Rating Note:	** only if mounted and locked in combination with Hirschmann / Lumberg Automation connector.
Note Derating:	Notice derating

History

Update and Revision: Revision Number: 0.59 Revision Date: 10-05-2023

Variants

Item #	Item Description	Cable Length
934716016	0985 342 S4724/0,5 M	0.5 m
934716017	0985 342 S4724/1 M	1 m
934716018	0985 342 S4724/2 M	2 m
934716019	0985 342 S4724/5 M	5 m
7356	0985 342 S4724/6 M	6 m
934716020	0985 342 S4724/10 M	10 m
934716021	0985 342 S4724/15 M	15 m
934716022	0985 342 S4724/20 M	20 m
934716023	0985 342 S4724/25 M	25 m
934716024	0985 342 S4724/30 M	30 m
934716025	0985 342 S4724/35 M	35 m
934716026	0985 342 S4724/40 M	40 m
934716027	0985 342 S4724/45 M	45 m
934716028	0985 342 S4724/50 M	50 m
934716029	0985 342 S4724/60 M	60 m
934716030	0985 342 S4724/70 M	70 m

© 2024 Belden, Inc

All Rights Reserved.

Although Belden makes every reasonable effort to ensure their accuracy at the time of this publication, information and specifications described here in are subject to error or omission and to change without notice, and the listing of such information and specifications does not ensure product availability.

Belden provides the information and specifications herein on an "ASIS" basis, with no representations or warranties, whether express, statutory or implied. In no event will Belden be liable for any damages (including consequential, indirect, incidental, special, punitive, or exemplary damages) whatsoever, even if Belden has been advised of the possibility of such damages, whether in an action under contract, negligence or any other theory, arising out of or in connection with the use, or inability to use, the information or specifications described herein.

All sales of Belden products are subject to Belden's standard terms and conditions of sale.

Belden believes this product to be in compliance with all applicable environmental programs as listed in the data sheet. The information provided is correct to the best of Belden's knowledge, information and belief at the date of its publication. This information is designed only as a general guide for the safe handling, storage, and any other operation of the product itself or the one that it becomes a part of. The Product Disclosure is not to be considered a warranty or quality specification. Regulatory information is for guidance purposes only. Product users are responsible for determining the applicability of legislation and regulations based on their individual usage of the product.